2011-12 The Annual Quality Assurance Report (AQAR) of the IQAC

Part – A

I. Details of the Institution GHS GOVT PG COLLEGE 1.1 Name of the Institution NEAR JASWANTGARH RAIL.STATION 1.2 Address Line 1 N.H.65 Address Line 2 **SUJANGARH** City/Town RAJASTHAN State 331507 Pin Code gcsujangarh@gmail.com Institution e-mail address 01581-280184 Contact Nos. Dr. R.K. Verma Name of the Head of the Institution: Tel. No. with STD Code: 01581-280184 Mobile: 9461042761 Prof. B.L. Prajapat Name of the IQAC Co-ordinator:

| Mobile: | 09828630248 | |
|---|------------------------------|---|
| IQAC e-mail address: | gcsujangarh@gmail.com | |
| 1.3 NAAC Track ID (For ex. MHCO | <i>GN 18879)</i> RJCOSN12528 | |
| 1.4 NAAC Executive Committee No. (For Example EC/32/A&A/143 da | <i>ited 3-5-2004.</i> | 6 |

This EC no. is available in the right corner-bottom of your institution's Accreditation Certificate)

1.5 Website address:

dce.rajasthan.gov.in/college.aspx

Web-link of the AQAR:

dce.rajasthan.gov.in/college.aspx

For ex. http://www.ladykeanecollege.edu.in/AQAR2012-13.doc

1.6 Accreditation Details

| Sl. No. Cycle | Grade | CGPA | Year of | Validity | |
|---------------|-----------------------|-------|---------|---------------|---------|
| 51. NO. | Cycle | Grade | COFA | Accreditation | Period |
| 1 | 1 st Cycle | В | - | 2006 | 2006-11 |
| 2 | 2 nd Cycle | - | - | - | - |
| 3 | 3 rd Cycle | - | - | - | - |
| 4 | 4 th Cycle | - | - | - | - |

1.7 Date of Establishment of IQAC :

DD/MM/YYYY

29/09/2007

1.8 AQAR for the year

2011-12

1.9 Details of the previous year's AQAR submitted to NAAC after the latest Assessment and Accreditation by NAAC (*(for example AQAR 2010-11submitted to NAAC on 12-10-2011)*

| i. | AQAR | 2009-10 | (08/04/2015) |
|----|------|---------|--------------|
|----|------|---------|--------------|

ii. AQAR_____2010-11_______(08/04/2015)

iii. AQAR____2011-12_____(08/04/2015) iv. AQAR_____(DD/MM/YYYY)

1.10 Institutional Status

| University | State Central Deemed Private |
|--------------------|------------------------------|
| Affiliated College | Yes No |

| Constituent College | Yes | No | | |
|--|-----------------|--------------|---------------------|-------|
| Autonomous college of UGC | Yes | No | | |
| Regulatory Agency approved Instit | tution | Yes No | | |
| (eg. AICTE, BCI, MCI, PCI, NCI) | | | | |
| Type of Institution Co-educatio | n | Men Wo | men | |
| Urban | | Rural Tri | ibal | |
| Financial Status Grant-in-a | id 📕 | UGC 2(f) | UGC 12B | |
| Grant-in-aid 1.11 Type of Faculty/Programme | l + Self Finano | cing Tota | Illy Self-financing | |
| Arts Science | Commerce | e 📕 Law | PEI (Phys Edu | 1) |
| TEI (Edu) Engineering | Heal | th Science | Management | |
| Others (Specify) | INFORMAT | ION TECHNOLO | GY LAB | |
| 1.12 Name of the Affiliating Universi | ty (for the Co | lleges) MGS | UNIVERSITY, BIKANE | R |
| 1.13 Special status conferred by Centr | al/ State Gove | ernment UGC/ | CSIR/DST/DBT/ICM | R etc |
| NO | | | | |
| Autonomy by State/Central Govt. | / University | | | |
| University with Potential for Exce | ellence | _ | UGC-CPE | _ |
| DST Star Scheme | [| — | UGC-CE | _ |
| UGC-Special Assistance Program | - | — | DST-FIST | [] |
| UGC-Innovative PG programmes | | — | Any other (Specify |) [|
| UGC-COP Programmes | | IT | | |

2. IQAC Composition and Activities

| 2.1 No. of Teachers | 03 |
|---|----------------------------------|
| 2.2 No. of Administrative/Technical staff | 03 |
| 2.3 No. of students | 01 |
| 2.4 No. of Management representatives | |
| 2.5 No. of Alumni | 01 |
| 2. 6 No. of any other stakeholder and | 01 |
| community representatives | |
| 2.7 No. of Employers/ Industrialists | _ |
| 2.8 No. of other External Experts | |
| 2.9 Total No. of members | 09 |
| 2.10 No. of IQAC meetings held | |
| 2.11 No. of meetings with various stakeholders: Non-Teaching Staff Students 02 | No.08Faculty04Alumni01Others01 |
| 2.12 Has IQAC received any funding from UGC du | uring the year? Yes No |
| If yes, mention the amount | |
| 2.13 Seminars and Conferences (only quality relate | ed) |
| (i) No. of Seminars/Conferences/ Workshops, | /Symposia organized by the IQAC |
| Total Nos International | National State Institution Level |
| (ii) Themes NIL | |
| 2.14 Significant Activities and contributions made | by IQAC |
| Interaction with students, faculty membe | rs and non- |
| teaching staff for improving the quality of | the college |
| 2.15 Plan of Action by IQAC/Outcome | |

The plan of action chalked out by the IQAC in the beginning of the year towards quality

| Plan of Action | Achievements | | | | | |
|--|--------------|--|--|--|--|--|
| To improve the quality of study & facilities. Remedial & Extra classes for weake section of students were conducted a infrastructure facilities were enriched | | | | | | |
| * Attach the Academic Calendar of Whether the AQAR was placed in stat | · | | | | | |
| Management Syndica Provide the details of the action | | | | | | |

Part – B

Criterion – I

2.15

I. Curricular Aspects

| Level of the Programme | Number of existing Programmes | Number of programmes added during the year | Number of self-financing programmes | Number of value added / Career Oriented programmes |
|---------------------------|-------------------------------------|--|---|---|
| PhD | — | | — | — |
| PG | 04 | — | — | — |
| UG | 03 | — | — | — |
| PG Diploma | — | — | — | — |
| Advanced Diploma | — | — | — | — |
| Diploma | — | — | — | — |
| Certificate | — | — | — | 01 (IT) |
| Others | — | — | — | |
| Total | 07 | — | — | 01 |
| Interdisciplinary | | _ | | |
| Innovative | | | | — |

1.1 Details about Academic Programmes

1.2 (i) Flexibility of the Curriculum: CBCS/Core/Elective option / Open options (ii) Pattern of programmes:

| | Pattern | Number of programmes | |
|--|-----------------|-------------------------------------|---------|
| | Semester | — | |
| | Trimester | | |
| | Annual | 08 | |
| | | | |
| 1.3 Feedback from stakeholders* (<i>On all aspects</i>) | Alumni YES Pare | ents YES Employers YES Students | YES |
| Mode of feedback : | Online YES Manu | al YES Co-operating schools (for PI | EI) YES |

*Please provide an analysis of the feedback in the Annexure

1.4 Whether there is any revision/update of regulation or syllabi, if yes, mention their salient aspects.

NA

1.5 Any new Department/Centre introduced during the year. If yes, give details.

PG IN CHEMISTRY

Criterion – II

2. Teaching, Learning and Evaluation

| 2.1 Total No. of | Total | Asst. Professors | Associate Professors | Professors | Others |
|-------------------|-------|------------------|----------------------|------------|--------|
| permanent faculty | 24 | | | | |

07

2.2 No. of permanent faculty with Ph.D.

| 2.3 No. of Faculty Positions Recruited (R) and Vacant (V) during the year | Asst. Professors | | Associate Professors | | Professors | | Others | | Total | |
|---|---------------------|---|-------------------------|---|------------|---|--------|---|-------|----|
| | R | V | R | V | R | V | R | V | R | V |
| | — | — | — | — | — | — | — | — | — | 18 |

2.4 No. of Guest and Visiting faculty and Temporary faculty 02

2.5 Faculty participation in conferences and symposia:

| No. of Faculty | International level | National level | State level |
|------------------|---------------------|----------------|-------------|
| Attended | — | 02 | — |
| Presented papers | — | 02 | |
| Resource Persons | | | — |

2.6 Innovative processes adopted by the institution in Teaching and Learning:

2.7 Total No. of actual teaching days during this academic year

| 2.8 | Examination/ Evaluation Reforms initiated by |
|-----|--|
| | the Institution (for example: Open Book Examination, Bar Coding, |
| | Double Valuation, Photocopy, Online Multiple Choice Questions) |

2.9 No. of faculty members involved in curriculum 02 restructuring/revision/syllabus development as member of Board of Study/Faculty/Curriculum Development workshop

181

2.10 Average percentage of attendance of student2.11 Course wise 80% distribution of pass percentage :

| Title of the Programme | Total no. of students appeared | Distinction % | I I % | Division | III % | Pass % |
|---------------------------|--------------------------------------|----------------|----------|----------|--------|--------|
| | ~ ~ | Distinction /0 | 1 /0 | 11 /0 | 111 /0 | |
| B.A. | 114 | — | — | — | — | 96 % |
| B.Com | 199 | — | | — | — | 97% |
| B.Sc. | 38 | — | — | — | — | 100% |
| M.Com | 42 | — | — | — | — | 72% |
| | | — | — | | | |
| M.Sc. | 12 | | | | | 100% |

2.12 How does IQAC Contribute/Monitor/Evaluate the Teaching & Learning processes :

2.13 Initiatives undertaken towards faculty development

| Faculty / Staff Development Programmes | Number of faculty benefitted |
|--|---------------------------------|
| Refresher courses | 02 |
| UGC – Faculty Improvement Programme | — |
| HRD programmes | — |
| Orientation programmes | |
| Faculty exchange programme | — |
| Staff training conducted by the university | — |
| Staff training conducted by other institutions | |
| Summer / Winter schools, Workshops, etc. | |
| Others | — |



NO

2.14 Details of Administrative and Technical staff

| Category | Number of Permanent Employees | Number of Vacant Positions | Number of permanent positions filled during the Year | Number of positions filled temporarily |
|----------------------|-------------------------------------|----------------------------------|---|--|
| Administrative Staff | 13 | 04 | | |
| Technical Staff | 01 | | 01 | |

Criterion – III

3. Research, Consultancy and Extension

3.1 Initiatives of the IQAC in Sensitizing/Promoting Research Climate in the institution

MOTIVATED THE LECTURERS FOR RESACRCH WORK AND PROJECTS

3.2 Details regarding major projects **NIL**

| | Completed | Ongoing | Sanctioned | Submitted |
|---------------------|-----------|---------|------------|-----------|
| Number | | | | |
| Outlay in Rs. Lakhs | — | — | — | — |

3.3 Details regarding minor projects **NIL**

| | Completed | Ongoing | Sanctioned | Submitted |
|---------------------|-----------|---------|------------|-----------|
| Number | _ | _ | — | — |
| Outlay in Rs. Lakhs | — | _ | — | — |

3.4 Details on research publications **NIL**

| | International | National | Others |
|--------------------------|---------------|----------|--------|
| Peer Review Journals | — | — | — |
| Non-Peer Review Journals | — | | |
| e-Journals | — | — | — |
| Conference proceedings | | | |

3.5 Details on Impact factor of publications:

Average

Range

NIL

h-index

Nos. in SCOPUS

^{JS} | _

3.6 Research funds sanctioned and received from various funding agencies, industry and other organisations **NIL**

| Nature of the Project | Duration Year | Name of the funding Agency | Total grant sanctioned | Received |
|---|------------------|----------------------------|------------------------|----------|
| Major projects | | — | _ | — |
| Minor Projects | | — | _ | — |
| Interdisciplinary Projects | — | — | | |
| Industry sponsored | | — | | |
| Projects sponsored by the University/ College | | | | — |
| Students research projects (other than compulsory by the University) | | | | |
| Any other(Specify) | | | | — |
| Total | | | | |
| | | | | |

3.7 No. of books published i) With ISBN No.

02 Chapters in Edited Books

| ii) V | Vithout ISBN N | o | | | | |
|---|-------------------------|------------------------|--------------------|---------------------|------------|----------|
| 3.8 No. of University Department | ts receiving fun | ds from | | | | |
| UGC DPE | -SAP | CAS | | ST-FIST BT Schen | ne/funds - | - |
| 3.9 For colleges Autor INSP | | CPE CE | | 3T Star S | (specify) | - OVT |
| 3.10 Revenue generated through | consultancy | NA | | | | |
| 3.11 No. of conferences | Level | International | National | State | University | College |
| or conized by the Institution | Number | — | — | | — | — |
| organized by the Institution | Sponsoring agencies | NA | | | | — |
| 3.12 No. of faculty served as exp3.13 No. of collaborations3.14 No. of linkages created duri3.15 Total budget for research for | Internation Internation | onal 01 Na | ersons | 03 | Any other | |
| From Funding agency | From | Management o | f University | //College | | |
| Total | | | | | | |
| 3.16 No. of patents received this | year Type | of Patent | | Nur | nber | |
| | Nationa | | Applied Granted | - | | |
| | Internat | ional | Applied Granted | - | | |
| | Comme | rcialised | Applied Granted | _ | — | |
| 3.17 No. of research awards/ reco Of the institute in the year | ognitions recei | ived by faculty NIL | and researc | h fellows | 5 | |

| Total | International | National | State | University | Dist | College |
|-------|---------------|----------|-------|------------|------|---------|
| | | | _ | | | |

| 3.18 No. of faculty from the Institution | |
|---|--------------------|
| 3.19 No. of Ph.D. awarded by faculty from the Institution | |
| 3.20 No. of Research scholars receiving the Fellowships (Newly enrolled + exist | ing ones) |
| JRF SRF Project Fellows An | y other |
| 3.21 No. of students Participated in NSS events: | |
| University level St | tate level |
| National level In | iternational level |
| 3.22 No. of students participated in NCC events: | |
| University level S | State level |
| National level 3 | nternational level |
| 3.23 No. of Awards won in NSS: | |
| University level St | tate level |
| National level 01 In 3.24 No. of Awards won in NCC: | ternational level |
| University level St | tate level |
| National level In | iternational level |
| 3.25 No. of Extension activities organized | |
| University forum College forum | |
| NCC — NSS — Any of | her |

3.26 Major Activities during the year in the sphere of extension activities and Institutional Social Responsibility

- Regular Activities undertaken by NSS, NCC, YDC, Rover Crew
- Blood Donation Camp organised , Tree Plantation, etc.

Criterion – IV

4. Infrastructure and Learning Resources

4.1 Details of increase in infrastructure facilities:

| Facilities | Existing | Newly created | Source of Fund | Total |
|--|----------|---------------|-------------------|---------|
| Campus area | 82acre | | | 82 acre |
| Class rooms | 24 | | | 24 |
| Laboratories | 04 | — | | 04 |
| Seminar Halls | | | | — |
| No. of important equipments purchased $(\geq 1-0 \text{ lakh})$ during the current year. | | — | _ | |
| Value of the equipment purchased during the year (Rs. in Lakhs) | | | | |
| Others | | | | — |

4.2 Computerization of administration and library

Establishment, Academic sections and Library have computer with internet facility

4.3 Library services:

| | Existing | | Newly | added | Total | |
|------------------|----------|---------|-------|--------|-------|---------|
| | No. | Value | No. | Value | No. | Value |
| Text Books | 19189 | 1278020 | 332 | 34361 | 19521 | 1312381 |
| Reference Books | 23676 | 2245661 | 823 | 498115 | 24499 | 2743776 |
| e-Books | — | — | | — | — | — |
| Journals | | — | | — | _ | — |
| e-Journals | | — | | — | _ | — |
| Digital Database | | — | | — | _ | — |
| CD & Video | — | — | _ | — | _ | — |
| Others (specify) | | | | | | |

4.4 Technology up gradation (overall)


| | Total Computers | Computer Labs | Internet | Browsing Centres | Computer Centres | Office | Depart- ments | Others |
|----------|--------------------|------------------|----------|---------------------|---------------------|--------|------------------|--------|
| Existing | | 01 | 10 | | | — | — | |
| Added | | | | _ | | | | — |
| Total | | 01 | 10 | | | | | |

4.5 Computer, Internet access, training to teachers and students and any other programme for technology upgradation (Networking, e-Governance etc.)

| — | | |
|---|--|--|
| | | |
| | | |

4.6 Amount spent on maintenance in lakhs :

- i) ICT
- ii) Campus Infrastructure and facilities
- iii) Equipments
- iv) Others



Total : 38.52

Criterion – V 5. Student Support and Progression

5.1 Contribution of IQAC in enhancing awareness about Student Support Services

STUDENT ADVISORY BUREA WAS ORGANISED BY IQAC

5.2 Efforts made by the institution for tracking the progression

FUNDS WERE GENERATED THROUGH COLLEGE VIKAS SAMITI & SOME EMPLOYEES WERE ENGAGED ON CONTRACT BASIS

| 5.3 (a) Total Number of students | UG | PG | Ph. D. | Others |
|---------------------------------------|------|-----------|--------|--------|
| | 1689 | 136 | - | - |
| (b) No. of students outside the state | e | - | | |
| | | | | |
| | | | | |
| (c) No. of international students | | - | | |
| | | | | |
| | | | | |
| Men <u>No %</u> 1510 82.7 Wom | en | No 31: | | |
| 1510 02.7 | | 51. | 5 17 | |

| | Last Year | | | This Year | | | | | | | |
|---------|-----------|----|-----|--------------------------|-------|---------|-----|----|-----|--------------------------|-------|
| General | SC | ST | OBC | Physically Challenged | Total | General | SC | ST | OBC | Physically Challenged | Total |
| 45 | 254 | 01 | 783 | | 1510 | 795 | 245 | 01 | 717 | | 1825 |

Demand ratio Dropout %

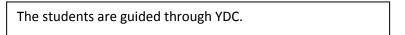
5.4 Details of student support mechanism for coaching for competitive examinations (If any)

| Students are guided by the faculty members for competitive examinations | | | | | |
|---|----|--|--|--|--|
| No. of students beneficiaries | 10 | | | | |
| | | | | | |

5.5 No. of students qualified in these examinations

| NET | 04 | SET/SLET 05 | GATE | CAT | 04 |
|-------------|----|--------------|------|--------|----|
| IAS/IPS etc | | State PSC 11 | UPSC | Others | 13 |

5.6 Details of student counselling and career guidance



No. of students benefitted

| 70% | |
|-----|--|
| 70% | |

5.7 Details of campus placement

| | Off Campus | | |
|---------------------------------------|------------------------------------|------------------------------|---------------------------|
| Number of Organizations Visited | Number of Students Participated | Number of Students Placed | Number of Students Placed |
| 02 | 120 | 03 | 10 |

5.8 Details of gender sensitization programmes

Some lectures were organized on this topic

5.9 Students Activities

5.9.1 No. of students participated in Sports, Games and other events 57 inter collegiate State/ University level 06 National level International level No. of students participated in cultural events State/ University level National level International level 5.9.2 No. of medals /awards won by students in Sports, Games and other events Sports : State/ University level National level International level 03 National level Cultural: State/ University level International level

5.10 Scholarships and Financial Support

| | Number of students | Amount |
|---|--------------------|---------|
| Financial support from institution | | |
| Financial support from government | 527 | 2097316 |
| Financial support from other sources | | |
| Number of students who received International/ National recognitions | | |

5.11 Student organised / initiatives

| Fairs | : State/ University level | | National level | _ | International level |
|---|----------------------------|-------------------------------------|----------------|---|---------------------|
| Exhibitior | n: State/ University level | | National level | | International level |
| 5.12 No. of social initiatives undertaken by the students | | 04, BLOD DONATION CAMP ALONGWITH 45 | | | |
| 5.13 Major grievances of students (if any) redressed:Non stoppage of the buses and filling of vacant post | | | | | |

Revised Guidelines of IQAC and submission of AQAR

Criterion – VI

6. Governance, Leadership and Management

6.1 State the Vision and Mission of the institution

THE VISION OF THE COLLEGE IS TO MAKE THE RURAL STUDENTS HIGHLY EDUCATED

6.2 Does the Institution has a management Information System



- 6.3 Quality improvement strategies adopted by the institution for each of the following:
 - 6.3.1 Curriculum Development

Regular interaction with directorate & university

6.3.2 Teaching and Learning

REGULAR CLASSES AND FEED BACK TEST.

6.3.3 Examination and Evaluation

FAIR AND TIMELY CONDUCTION OF THE EXAMINATION AND EVALUATION ASSERTED

6.3.4 Research and Development

MOTIVATION TO THE ALL FACULTY MEMBERS

6.3.5 Library, ICT and physical infrastructure / instrumentation

E-LIBRARY SYSTEM INTRODUCED

6.3.6 Human Resource Management

MONETARY AND NON-MONETARY INCENTIVES.

6.3.7 Faculty and Staff recruitment

MINISTERIAL STAFF AND FORTHCLASS STAFF APPOINTED BY COLLEGE DEVELOPMENT COUNCIL

6.3.8 Industry Interaction / Collaboration

6.3.9 Admission of Students

ON LINE ADMISSIONS WERE INTRODUCED

| 6.4 Welfare schemes for | Teaching | | | |
|---|--------------|-------------------|--|--|
| 0.4 Wentale schemes for | Non teaching | | | |
| | Students | SCHOLAR SHIP AND | | |
| | | FREE BOOKS TO THE | | |
| | | POOR STUDENTS | | |
| 6.5 Total corpus fund generated | | | | |
| 6.6 Whether annual financial audit has been done Yes YES No | | | | |

6.7 Whether Academic and Administrative Audit (AAA) has been done?

| Audit Type | External | | Internal | |
|----------------|----------|--------|----------|-----------|
| | Yes/No | Agency | Yes/No | Authority |
| Academic | YES | AG | YES | PRINCIPAL |
| Administrative | YES | AG | YES | PRINCIPAL |

Yes

6.8 Does the University/ Autonomous College declares results within 30 days?

| No | |
|----|--|
| | |

| For PG | Programmes | Yes |
|--------|------------|-----|
| | | |

6.9 What efforts are made by the University/ Autonomous College for Examination Reforms?



6.10 What efforts are made by the University to promote autonomy in the affiliated/constituent colleges?

N/A

6.11 Activities and support from the Alumni Association

BUS WAITING SHED WAS BUILT AND WATER CAMPERS WERE DONATED TO THE COLLEGE. 6.12 Activities and support from the Parent – Teacher Association

PARENT TEACHERS MEETS WERE HELD FREQUENTLY

6.13 Development programmes for support staff

REFRESHER AND ORIENTATION PROGRAMMES

6.14 Initiatives taken by the institution to make the campus eco-friendly

TREE PLANTATION AND REGULAR WATERING OF THE PLANTS & TREES

Criterion – VII

7. Innovations and Best Practices

7.1 Innovations introduced during this academic year which have created a positive impact on the functioning of the institution. Give details.

AGGRESSIVELY IT HAS BEEN PROMOTED IN EVERY DEPARTMENT OF THE COLLEGE

7.2 Provide the Action Taken Report (ATR) based on the plan of action decided upon at the beginning of the year

TIME TABLE WAS FRAMED AND EXECUTED STRICTLY

7.3 Give two Best Practices of the institution (please see the format in the NAAC Self-study Manuals)

CORDIAL RELATIONS AMONGST THE STAFF TEACHERS STUDENTS IN INTERACTION

*Provide the details in annexure (annexure need to be numbered as i, ii,iii)

7.4 Contribution to environmental awareness / protection

NSS CAMPS WERE ORGANISED TO CREAT ENVIRONMENTAL AWARENESS.

| Yes | YES | No | |
|-----|-----|----|--|
| | | | |

7.6 Any other relevant information the institution wishes to add. (for example SWOT Analysis)

WATER HARVESTING SYSTEM WAS ADOPTED

8. Plans of institution for next year

1. BUILDING EXTENSION 2. SPORTS EXTENSION FACILITIES

3. COMPUTERISATION OF COLLEGE LIBRARY

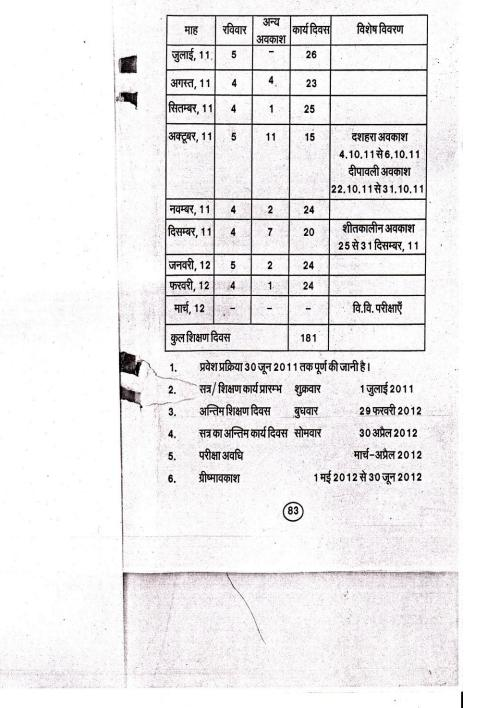
Name _____ Prof. B.L.Prajapat _____ Name ____ Dr. R.K.Verma _____

Signature of the Coordinator, IQAC

Signature of the Chairperson, IQAC

कार्य दिवस सत्र सारणी 2011-12

उच्च शिक्षा विभाग, राजस्थान



Annexure

"Analysis of the feed back"

Students & their guardians are invited weekly in the college & asked their views & suggestions to improve the teaching. The principal & faculty members try their best to solve the problems of the students.

Govt.College , Sujangarh