|                                     | Part – A                                  |
|-------------------------------------|---|
| AQAR for the year                   | 2014-2015                                 |
| I. Details of the Institution       | ı   |
| 1.1 Name of the Institution         | Babu Shobha Ram Govt. Arts College, Alwar |
| 1.2 Address Line 1                  | Near Jail Circle                          |
| Address Line 2                      |   |
| City/Town                           | Alwar                                     |
| State                               | Rajasthan                                 |
| Pin Code                            | 301001                                    |
| Institution e-mail address          | artscollegealwar@gmail.com                |
| Contact Nos.                        | 0144-2732336                              |
| Name of the Head of the Institution | n:  |
| Tel. No. with STD Code:             | 0144-2732336                              |
| Mobile:                             | 09414017556                               |

| Name of the IQAC Co-ordinator:  | Dr. Ak                         | chilesh Gupta        | ]           |        |
|---|--------------------------------|----------------------|-------------|--------|
| Mobile:   |                                | 09414017770          |             |        |
| IQAC e-mail address:  | art                            | scollegealwar@gma    | ail.com     |        |
| 1.3 NAAC Track ID (For ex. MHCO   | OGN 18879)                     | RJ                   | COGNJ12561  |        |
| OR  |                                |                      |             |        |
| 1.4 NAAC Executive Committee No.<br>(For Example EC/32/A&A/143 da<br>This EC no. is available in the rig<br>of your institution's Accreditation | nted 3-5-2004<br>ht corner- bo |                      | EC/38/047   |        |
| 1.5 Website address:  |                                | dce.rajasthan.go     | ovt.in      |        |
|   | WWW.d                          | ce.raiasthan.gov.in/ | 'AOAR2014-1 | 5.doc. |

Web-link of the AQAR:

For ex. http://www.ladykeanecollege.edu.in/AQAR2012-13.doc

1.6 Accreditation Details

| Sl. No. | Cycle                 | Grade | CGP<br>A | Year of<br>Accreditation | Validity<br>Period |
|---------|-----------------------|-------|----------|--------------------------|--------------------|
| 1       | 1 <sup>st</sup> Cycle |       |          |                          |                    |
| 2       | 2 <sup>nd</sup> Cycle | В     | 2.81     | 2016                     | 5 yrs. – 2021      |
| 3       | 3 <sup>rd</sup> Cycle |       |          |                          |                    |
| 4       | 4 <sup>th</sup> Cycle |       |          |                          |                    |

1.7 Date of Establishment of IQAC : DD/MM/YYYY

01/07/2007

1.8 Details of the previous year's AQAR submitted to NAAC after the latest Assessment and Accreditation by NAAC ((for example AQAR 2010-11submitted to NAAC on 12-10-2011)

| i. AQAR                           | (Submitting For Years 2014-15 to 2015-16)                        |        |
|-----------------------------------|--|--------|
|                                   | (DD/MM/YYYY)   |        |
|                                   | (DD/MM/YYYY)   |        |
| iv. AQAR                          | (DD/MM/YYYY)   |        |
| 1.9 Institutional Status          |  |        |
| University                        | State Central Deemed Pr  | rivate |
| Affiliated College                | Yes No   |        |
| Constituent College               | Yes No   |        |
| Autonomous college of UGC         | Yes No   |        |
| Regulatory Agency approved I      | nstitution Yes 🖌 No  |        |
| (eg. AICTE, BCI, MCI, PCI, N      | CI) UGC  |        |
| Type of Institution Co-educ       | ation Men Women  |        |
| Urban                             | Rural Tribal   | 7      |
| Financial Status Grant-           | in-aid UGC 2(f) $\checkmark$ UGC 12B $\checkmark$                |        |
| Grant-in                          | -aid + Self Financing Totally Self-financing                     |        |
| 1.10 Type of Faculty/Programme    |  |        |
| Arts Scienc                       | e Commerce Law PEI (Phys Edu)                                    |        |
| TEI (Edu) Enginee                 | ring Health Science Management                                   |        |
| Others (Specify)                  | .NA  |        |
| 1.11 Name of the Affiliating Univ | ersity (for the Colleges)<br>JAIPUR AND RRBM UNIVERSITY<br>ALWAR |        |

#### 1.12 Special status conferred by Central/ State Government-- UGC/CSIR/DST/DBT/ICMR etc

| Autonomy by State/Central Govt. / University | NO | ]                            |   |
|--|----|------------------------------|---|
| University with Potential for Excellence     | x  | UGC-CPE                      | X |
| DST Star Scheme                              | X  | UGC-CE                       | Х |
| UGC-Special Assistance Programme             | X  | DST-FIST                     | X |
| UGC-Innovative PG programmes                 | X  | Any other ( <i>Specify</i> ) | X |
| UGC-COP Programmes                           | X  |                              |   |
| 2. IQAC Composition and Activiti             | es |                              |   |
| 2.1 No. of Taashara                          | 10 |                              |   |

| 2.1 No. of Teachers                       | 10 |   |
|---|----|---|
| 2.2 No. of Administrative/Technical staff | 02 |   |
| 2.3 No. of students                       | 04 |   |
| 2.4 No. of Management representatives     | NA |   |
| 2.5 No. of Alumni                         | 02 |   |
| 2. 6 No. of any other stakeholder and     |    |   |
| community representatives                 | ,  | IUNICIPAL COUNCIL, RETD.<br>STT. CITIZENS OF REPUTE |
| 2.7 No. of Employers/ Industrialists      | NA |   |
|   |    |   |

| 2.8 No. of other External Experts  | Ex. En. PWD, Others from Higher Education   |
|--|---|
| 2.9 Total No. of members   | 18  |
| 2.10 No. of IQAC meetings held   |   |
| 2.11 No. of meetings with various stakeholders: Non-Teaching Staff Students  | No. Faculty 6 meetings<br>with faculty<br>and 1 with<br>rest of the<br>stakeholders |
| 2.12 Has IQAC received any funding from UGC de N<br>If yes, mention the amount   |   |
| 2.13 Seminars and Conferences (only quality relate   | ed) NIL   |
| (i) No. of Seminars/Conferences/ Workshops/  | /Symposia organized by the IQAC   |
| Total Nos. 1 International X   | National X State X Institution Level 1  |
| (ii) Themes INTER – DISCIPLINARY   | RESEARCH SCHOLARS' MEET   |
| 2.14 Significant Activities and contributions made   | by IQAC   |
| It has developed critical and analytical<br>developed task specific and pro-active att<br>Suggesting and working out of infras | itude.  |

#### 2.15 Plan of Action by IQAC/Outcome

The plan of action chalked out by the IQAC in the beginning of the year towards quality Enhancement and the outcome achieved by the end of the year \*

| Plan of Action | Achievements |
|----------------|--------------|
|                |              |

development Programmes for excellence in academics

| Formation of Committees,        | Committees targets achieved           |
|---------------------------------|---------------------------------------|
| Allocation of Tasks.            | Tasks accomplished                    |
| Curricular and Co-curricular    | Curriculum completed.                 |
| Targets fixed.                  | Co-curricular activities successfully |
|                                 | conducted                             |
| To upgrade toilet facility      | Extra toilet facilities constructed   |
|                                 |                                       |
| To compile data and prepare SSR | SSR and AQAR diligently prepared and  |
| and the AQAR of the College.    | ready for submission.                 |
|                                 |                                       |
|                                 |                                       |

\* Attach the Academic Calendar of the year as Annexure.

| 2.15 Whethe | er the AQAR w                   | as place         | ed in statutor                 | y body   | Yes X  | No         | $\checkmark$ |
|-------------|---------------------------------|------------------|--------------------------------|----------|--|------------|--------------|
|             | Management [<br>rovide the deta |                  | Syndicate<br>e action take     | x        | Any other body   | X          | ]            |
|             | by the princip                  | al for thussed w | ne preparati<br>vith the Princ | on of AC | or members of the<br>QAR and IQAS. Th<br>I his/her due app | nis, after | revision     |

## Criterion – I (2014-15)

### I. Curricular Aspects

1.1 Details about Academic Programmes

| Level of the<br>Programme | Number of<br>existing<br>Programmes | Number of<br>programmes added<br>during the year | Number of<br>self-financing<br>programmes | Number of value<br>added / Career<br>Oriented<br>programmes |
|---------------------------|-------------------------------------|--|---|---|
| PhD                       | 8                                   | NIL  | NIL                                       | NIL   |
| PG                        | 8                                   | NIL  | NIL                                       | NIL   |
| UG                        | 10                                  | NIL  | NIL                                       | NIL   |
| PG Diploma                | NIL                                 | NIL  | NIL                                       | NIL   |
| Advanced Diploma          | 1                                   | NIL  | NIL                                       | NIL   |
| Diploma                   | 1                                   | NIL  | NIL                                       | NIL   |
| Certificate               | 1                                   | NIL  | NIL                                       | NIL   |
| Others                    |                                     | NIL  | NIL                                       | NIL   |
| Total                     | 10 academic departments             |  |   |   |
| Interdisciplinary         | NIL                                 | NIL  | NIL                                       | NIL   |
| Innovative                | NIL                                 | NIL  | NIL                                       | NIL   |

# 1.2 (i) Flexibility of the Curriculum: CBCS/Core/Elective option / Open options(ii) Pattern of programmes:

|   | Pattern      | Number of programmes                                      |     |
|---|--------------|---|-----|
|   | Semester     | NIL   |     |
|   | Trimester    | NIL   |     |
|   | Annual       | <ul> <li>✓ (For all programme except<br/>Ph.D)</li> </ul> |     |
| 1.3 Feedback from stakeholders*<br>(On all aspects) | Alumni Pare  | nts Employers Students                                    | s 🖌 |
| Mode of feedback :                                  | Online Manua | al Co-operating schools (for PE                           | EI) |

\*Please provide an analysis of the feedback in the Annexure

1.4 Whether there is any revision/update of regulation or syllabi, if yes, mention their salient aspects.

The College follows the university syllabus as it is provided each year.

1.5 Any new Department/Centre introduced during the year. If yes, give details.

NIL

### Criterion – II (2014-15)

### 2. Teaching, Learning and Evaluation

2.1 Total No. of permanent faculty

|   | Total | Asst. Professors | Associate Professors | Professors | Others |
|---|-------|------------------|----------------------|------------|--------|
|   |       | (Lecture Scale)  | (Senior Scale)       | (Selection |        |
|   |       |                  |                      | Scale)     |        |
| ĺ | 101   | 29               | 47                   | 25         |        |
|   |       |                  |                      |            |        |

76

2.2 No. of permanent faculty with Ph.D.

2.3 No. of Faculty Positions Recruited (R) and Vacant (V) during the year

| Asst.  |      | Associa | ite        | Profes | sors | Others |   | Total |   |
|--------|------|---------|------------|--------|------|--------|---|-------|---|
| Profes | sors | Profess | Professors |        | sors |        |   |       |   |
| R      | V    | R       | V          | R      | V    | R      | V | R     | V |
|        |      |         |            |        |      |        |   |       |   |
| 106    | NIL  |         |            |        |      |        |   |       |   |

2.4 No. of Guest and Visiting faculty and Temporary faculty

02

2.5 Faculty participation in conferences and symposia:

| No. of Faculty   | International level | National level | State level |
|------------------|---------------------|----------------|-------------|
| Attended         | 7                   | 48             | 23          |
| Presented papers | 7                   | 38             | 15          |
| Resource Persons | NIL                 | 01             | NIL         |

2.6 Innovative processes adopted by the institution in Teaching and Learning:

The college promotes interactive teaching methods for better learning. All the departments are equipped with smart boards.

2.7 Total No. of actual teaching days during this academic year

183

2.8 Examination/ Evaluation Reforms initiated by the Institution (for example: Open Book Examination, Bar Coding, Double Valuation, Photocopy, Online Multiple Choice Questions)

Examinations are a prerogative of the University and the college strictly follows the rules regulations and norms given by the same. The entire staff associates itself with the task of paper setting and evaluation of answer sheets as directed by the University of Rajasthan, the affiliating university. Some of the faculty members contribute in syllabi change/upgradation as members of the Board of Studies.

| 2.9 | No. of faculty members involved in curriculum      | 04          | 04      | 04 |
|-----|--|-------------|---------|----|
|     | Restructuring/revision/syllabus development        |             |         |    |
|     | as member of Board of Study/Faculty/Curriculum Dev | elopment wo | orkshop |    |

2.10 Average percentage of attendance of students

| 89 |  |
|----|--|
|    |  |

2.11 Course/Programme wise

distribution of pass percentage :

| Title of the      | Total no. of students |               | Ι   | Division |       |        |
|-------------------|-----------------------|---------------|-----|----------|-------|--------|
| Programme         | appeared              | Distinction % | I % | II %     | III % | Pass % |
| B.A (Pass Course) | 890                   |               | 91  | 346      | 343   | 87.64  |
| B.A (Honours)     | 31                    |               | 17  | 08       | 06    | 100    |
| M.A Final         | 196                   |               | 60  | 85       | 36    | 92.35  |

2.12 How does IQAC Contribute/Monitor/Evaluate the Teaching & Learning processes:

IQAC aims to check the dropout rates, to attain better results, and also emphasizes on girls' education. IQAC is contributing towards learning and teaching. A decrease in dropout rates and increase in average attendance substantiates the fact that teaching has become effective. IQAC promotes and inspire extracurricular activities which attract students to the college. The volume of girls has also gradually increased over the years.

2.13 Initiatives undertaken towards faculty development

| Faculty / Staff Development Programmes         | Number of faculty<br>benefitted |
|--|---------------------------------|
| Refresher courses                              | 08                              |
| UGC – Faculty Improvement Programme            | 02                              |
| HRD programmes                                 | NIL                             |
| Orientation programmes                         | 01                              |
| Faculty exchange programme                     | NIL                             |
| Staff training conducted by the university     | 02                              |
| Staff training conducted by other institutions | 01                              |
| Summer / Winter schools, Workshops, etc.       | NIL                             |
| Others   | NIL                             |

2.14 Details of Administrative and Technical staff

| Category             | Number of<br>Permanent<br>Employees | Number of<br>Vacant<br>Positions | Number of<br>permanent<br>positions filled<br>during the Year | Number of<br>positions filled<br>temporarily |
|----------------------|-------------------------------------|----------------------------------|---|--|
| Administrative Staff | 34                                  | 08                               |   |  |
| Technical Staff      |                                     |                                  |   |  |

#### Criterion – III (2014-15)

#### 3. Research, Consultancy and Extension

3.1 Initiatives of the IQAC in Sensitizing/Promoting Research Climate in the institution

The IQAC of the BSR Govt. Arts College Alwar

- Encourages faculty members to attend State, National and International Conferences, Seminars, Symposia workshops etc. within India and abroad
- Motivates and offers technical and procedural support to the faculty members in applying for Major and Minor research projects of UGC, ICSSR, Ministry of Environment, etc.
- Encourages faculty members to upgrade their research qualification by facilitating them in obtaining TRF for M. Phil and Ph. D programmes and to obtain PDRA for post doctoral research.
- Makes efforts in the direction of guiding and supporting various departments of the college to organizing International, National, State and the local level conferences and other research related programmes.
- Organizes a college level annual research presentation programme in which ongoing research projects not only of the students but also of the faculty are presented before the interdisciplinary experts and audience for critical evaluation of quality, nature and usefulness of the ongoing project.

As a result of this many faculty members participate in good number of high level conferences, both National and International, undertake Major/Minor research projects, upgrade their academic qualification, organize academic programmes and contribute to quality research

|                     | Completed | Ongoing  | Sanctioned | Submitted |
|---------------------|-----------|--|------------|-----------|
| Number              | NIL       | 02   | NIL        | NIL       |
| Outlay in Rs. Lakhs | NIL       | 7,04,800/- + 8,22,100/-<br>Total:- 15,26,900/- | NIL        | NIL       |

#### 3.2 Details regarding Major projects

#### 3.3 Details regarding Minor projects

|                     | Completed | Ongoing | Sanctioned | Submitted |
|---------------------|-----------|---------|------------|-----------|
| Number              | 04        | 06      | 01         | 04        |
| Outlay in Rs. Lakhs | 5.75 LAC  |         |            |           |

#### 3.4 Details on research publications

|                          | International | National | Others |
|--------------------------|---------------|----------|--------|
| Peer Review Journals     | 08            | 5        | NIL    |
| Non-Peer Review Journals | 04            | 9        | NIL    |
| e-Journals               | 01            | 1        | NIL    |
| Conference proceedings   | 4             | 17       | 2      |

3.5 Details on Impact factor of publications:

Not Known

Range Average

h-index

Nos. in SCOPUS

3.6 Research funds sanctioned and received from various funding agencies, industry and other organizations

| Nature of the Project   | Duration<br>Year | Name of the funding Agency | Total grant sanctioned | Received    |
|---|------------------|----------------------------|------------------------|-------------|
|   |                  | Tunung Agency              |                        |             |
| Major projects  | 2012-15          | UGC                        | 15,26,900/-            | 7,72,100/-  |
| Minor Projects  | 06               | UGC                        | 12,00,000/-            | 9,00,000/-  |
| Interdisciplinary Projects  | NIL              | NIL                        | NIL                    | NIL         |
| Industry sponsored  | NIL              | NIL                        | NIL                    | NIL         |
| Projects sponsored by the<br>University/ College                        | NIL              | NIL                        | NIL                    | NIL         |
| Students research projects<br>(other than compulsory by the University) | NIL              | NIL                        | NIL                    | NIL         |
| Any other(Specify)  | NIL              | NIL                        | NIL                    | NIL         |
| Total   | 06               | UGC                        | 27,26,900/-            | 16,72,100/- |

3

02

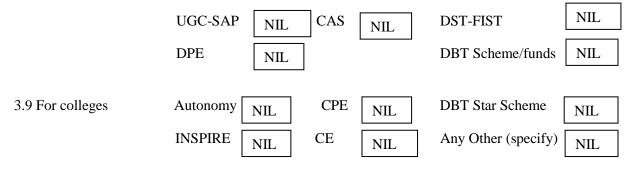
3.7 No. of books published i) With ISBN No.

Chapters in Edited Books

18

ii) Without ISBN No.

3.8 No. of University Departments receiving funds from



NIL

| Level      | International | National | State | University | College |
|------------|---------------|----------|-------|------------|---------|
| Number     | NIL           | 01       | NIL   | NIL        | NIL     |
| Sponsoring | NIL           | UGC      | NIL   | NIL        | NIL     |
| agencies   |               |          |       |            |         |

National

29

NIL

Any other

NIL

3.11 No. of conferences

Organized by the Institution

3.12 No. of faculty served as experts, chairpersons or resource persons

3.13 No. of collaborations

3.14 No. of linkages created during this year

3.15 Total budget for research for current year in lakhs:

| From funding age | ncy UGC and ICSSR   | From Management of University/College | NIL |
|------------------|---------------------|---------------------------------------|-----|
| Total            | 1200000 FROM 2012-2 | 2015                                  |     |

NIL

NIL

International

3.16 No. of patents received this year

| Type of Patent |         | Number |
|----------------|---------|--------|
| National       | Applied | NIL    |
| Inational      | Granted | NIL    |
| International  | Applied | NIL    |
| International  | Granted | NIL    |
| Committee 1    | Applied | NIL    |
| Commercialized | Granted | NIL    |

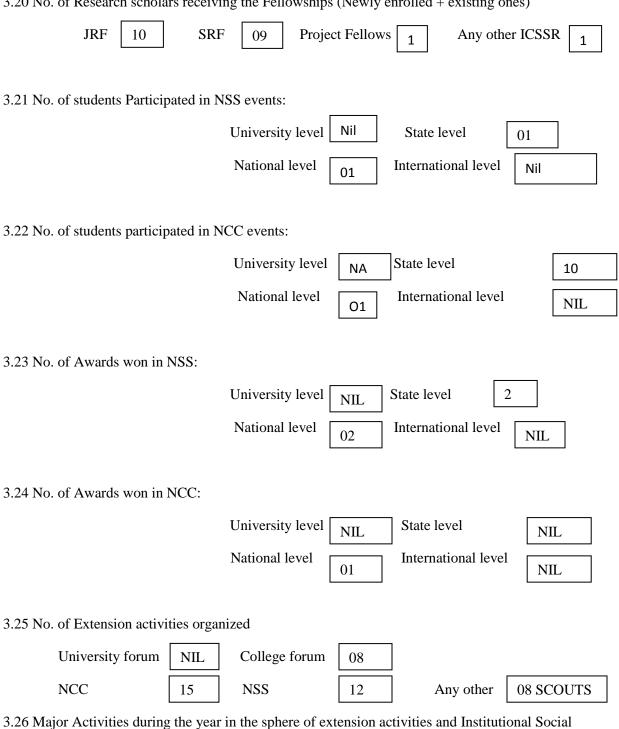
09

3.17 No. of research awards/ recognitions received by faculty and research fellows Of the institute in the year 14-15

| Total | International | National | State | University | Dist | College |
|-------|---------------|----------|-------|------------|------|---------|
| 07    |               | 01       | 2     | 4 (Ph.D)   |      |         |

3.18 No. of faculty from the Institution who are Ph. D. Guides and students registered under them 112

3.19 No. of Ph.D. awarded by faculty from the Institution



3.20 No. of Research scholars receiving the Fellowships (Newly enrolled + existing ones)

Responsibility.

1. Sensitizing students to ecological and environmental issues.

2. Creating more avenues for students to engage in community services.

### Criterion – IV (2014-15) 4. Infrastructure and Learning Resources

4.1 Details of increase in infrastructure facilities:

| Facilities                              | Existing    | Newly created   | Source  | Total       |
|---|-------------|-----------------|---------|-------------|
|   |             |                 | of Fund |             |
| Campus area/ constructed area           | 7.77 hect./ | -               | -       | 7.77        |
|   | 1.77 hect.  |                 |         | hect./1.77  |
|   |             |                 |         | hect.       |
| Class rooms                             | 47          | -               | -       | 47          |
| Laboratories                            | 02          | -               | -       | 02          |
| Seminar Halls                           | 01          | 0               | -       | 01          |
| No. of important equipments             | 92          | 14              | UGC     | 106         |
| purchased ( $\geq$ 1-0 Lakh) during the |             |                 |         |             |
| current year.                           |             |                 |         |             |
| Value of the equipment purchased        | 4,521,521/- | 7,94,276/-      | UGC     | 53,15,797/- |
| during the year (Rs. in Lakhs)          |             |                 |         |             |
| Others                                  | -           | Toilets behind  | UGC     | -           |
|   |             | cycle stand for | and     |             |
|   |             | gents and       | Develop |             |
|   |             | ladies          | ment    |             |
|   |             | Completed       | fund    |             |

4.2 Computerization of administration and library

03 COMPUTERS ADDED

#### 4.3 Library services:

|                     | E     | xisting                              | New  | ly added | Total |             |  |  |  |
|---------------------|-------|--------------------------------------|------|----------|-------|-------------|--|--|--|
|                     | No.   | Value                                | No.  | Value    | No.   | Value       |  |  |  |
| Text Books          | 32928 | 49,36,033                            | 1296 | 2,11,000 | 34224 | 51,47,033   |  |  |  |
| Reference<br>books  | 47904 | 1,44,29,482                          | 150  | 50,000   | 48054 | 1,44,79,487 |  |  |  |
| e-Books             | Nil   | NIL                                  | NIL  | NIL      | NIL   | NIL         |  |  |  |
| Journals            | 36    | 25000                                | Nil  | Nil      | 36    | 25000       |  |  |  |
| e-Journals          | Nil   | NIL                                  | NIL  | NIL      | NIL   | NIL         |  |  |  |
| Digital<br>Database |       | Data of Whole Library is Digitalized |      |          |       |             |  |  |  |
| CD & Video          | Nil   | NIL                                  | NIL  | NIL      | NIL   | NIL         |  |  |  |
| Others              | Nil   | NIL                                  | NIL  | NIL      | NIL   | NIL         |  |  |  |

#### 4.4 Technology up gradation (overall)

|          | Total<br>Computers  | Computer<br>Labs | Internet | Browsing<br>Centers | Computer<br>Centers | Office | Depart-<br>ments | Others |
|----------|---|------------------|----------|---------------------|---------------------|--------|------------------|--------|
| Existing | 81  | 01               | Wi-Fi    | 11                  | 02                  | 02     | 08               |        |
| Added    | 06  | -                | -        | -                   | -                   | 03     | -                | -      |
| Total    | 87  | 01               | Wi-Fi    | 11                  | 02                  | 05     | 08               |        |
| NOTE     | The table includes 42 computers in the Computer Lab and 26 Laptops issued to faculty for research and related work, ALL the PG Depts (08) provided with computer facility with internet |                  |          |                     |                     |        |                  |        |

4.5 Computer, Internet access, training to teachers and students and any other programme for technology Up gradation (Networking, e-Governance etc.)

| <ul><li>4.6 Amount spent on maintenance:</li><li>i) ICT</li></ul> | 18750/-     |
|---|-------------|
| ii) Campus Infrastructure and facilities                          | 15,59,400/- |
| iii) Equipments   | 7,94,276/-  |
| iv) Others  | 2,52,770/-  |
| Total:  | 26,22,196/- |
|   |             |

E-classroom setup and a few faculty trained

### Criterion – V (2014-15) 5. Student Support and Progression

5.1 Contribution of IQAC in enhancing awareness about Student Support Services

- Implementation of reservation policy as per government rules. Seats reserved for the students of these category.
- Financial assistance to the above mentioned sections of society in the form of concessions in admission fee.
- Scholarships /stipends and free books are provided to the socially backward and weaker sections and differently abled students.
- Faculty members are encouraged to put more efforts and take extra classes and provide notes to make them capable to compete with other students.
- > Free Course remedial classes are conducted by teachers.
- Different quiz and programmes are organized to prepare the weaker section students for competitive exams.
- Guidance is provided to these students to go for higher studies and other jobs.

#### Students to participate in various competitions /National/International:

Along with academics students are encouraged to participate and involve in literary and cultural activities at college, state, national level. Subject societies, associations, clubs, cells and forums cater to student's divergent taste. The college invites experts to improve the performance of the students in the field of their interests so that they can excel in local, zonal, state and national level.


**Medical assistance to students:** Under the agies of NSS and NCC college students are made aware about health and good living habits. The college provides insurance cover to students without charging premium.

**Skill development programs**: To inculcate good habits and groom the student s for better jobs the college provide skill and personality development course viz. spoken English, personality development, computer skills at a meagre fee of Rs. 150/ only.

#### 5.2 Efforts made by the institution for tracking the progression

No such mechanism is available in the institution.

5.3 (a) Total Number of students



(b) No. of students outside the state

| (c) No. of in | NIL  |       |       |     |       |
|---------------|------|-------|-------|-----|-------|
|               | No   | %     |       | No  | %     |
| Men           | 4679 | 87.53 | Women | 666 | 12.47 |

| Last Year |      |      |      | This Year                        |       |         |      |     |                     |                              |       |
|-----------|------|------|------|----------------------------------|-------|---------|------|-----|---------------------|------------------------------|-------|
| General   | SC   | ST   | OBC  | Physicall<br>y<br>Challeng<br>ed | Total | General | SC   | ST  | OBC                 | Physically<br>Challenge<br>d | Total |
| 538       | 1379 | 1036 | 2186 |                                  | 5139  | 464     | 1563 | 990 | 2136<br>+SBC<br>192 |                              | 5345  |

Demand ratio 1:3 Dropout % 7

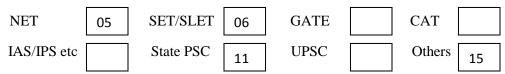
5.4 Details of student support mechanism for coaching for competitive examinations (If any)

The college provides support and guidance to students in preparing for different competitive exams under UGC scheme. Youth development council (YDC) provides guidance to the students and motivate them to take part in quizzes.

No. of students beneficiaries

150

5.5 No. of students qualified in these examinations



5.6 Details of student counselling and career guidance

The college has a well established counseling cell that provide academic, psycho-social and career counseling. The faculty also provides personal counseling:

- > To help students to chalk out academic roadmaps for themselves.
- > To enable students to integrate themselves with milieu.
- > To acquaint them with various career options through seminars.
- To address problems related to stress, anxiety, examination phobia, peer pressure and adjustments to changes environment.
- > Periodic reports are shared with parents whenever necessary.

No. of students benefitted

All students are provided career counseling guidance

5.7 Details of campus placement NA

|                                       | On campus                          |                              |                           |  |  |
|---------------------------------------|------------------------------------|------------------------------|---------------------------|--|--|
| Number of<br>Organizations<br>Visited | Number of Students<br>Participated | Number of<br>Students Placed | Number of Students Placed |  |  |
|                                       |                                    |                              |                           |  |  |

#### 5.8 Details of gender sensitization programmes

The college has an empowered Women cell, comprising of female faculty . . It looks into prevention against sexual harassment of women students .

#### 5.9 Students Activities

#### 5.9.1 No. of students participated in Sports, Games and other events

| State/ University level            | 120        | National level      | 14 | International level |  |
|------------------------------------|------------|---------------------|----|---------------------|--|
| No. of students participated in cu | ltural eve | nts                 |    |                     |  |
| State/ University level            |            | National level      |    | International level |  |
| 5.9.2 No. of medals /awards w      | y 30 stu   | udents in Sports, C | ar | nd other events     |  |
| Sports : State/ University level   | 54         | National level      | 01 | International level |  |
| Cultural: State/ University level  | 03         | National level      |    | International level |  |

5.10 Scholarships and Financial Support

|  | Number of students | Amount(lacs) |  |
|--|--------------------|--------------|--|
| Financial support from institution                                   |                    |              |  |
| Financial support from government                                    | 3327               | 166.35       |  |
| Financial support from other sources                                 |                    |              |  |
| Number of students who received International/ National recognitions | 01 (RD Parade)     |              |  |

5.11 Student organized / initiatives: Helping Hands (Social Work/Swachchta Abhiyan)

| Fairs      | : State/ University level  |           | National level | International level |  |
|------------|----------------------------|-----------|----------------|---------------------|--|
| Exhibition | : State/ University level  |           | National level | International level |  |
| 5.12 No.   | of social initiatives unde | rtaken by | the students   |                     |  |

5.13 Major grievances of students (if any) redressed: \_

Yes, the college has a regular, well established grievance redressal cell. The cell delivers its duties under the expert guidance of the principal in consultation with members of the committee and legal experts (whenever necessary). The cell resolves problems related to academic matters, drinking water, health services, toilets, library, examinations and other services. The cell helps to:

- > Encourage the students to express their grievances freely and frankly.
- > Address the problems regarding basic facilities.
- Promote healthy student student and teacher student relationship.
- > Promote and maintain a conducive and friendly educational environment.
- > Uphold the dignity of the college by ensuring unprejudiced educational environment.

A complaint box has been installed on the campus. The committee members study the case and provide amicable solutions.

### Criterion - VI (2014-15)

### 6. Governance, Leadership and Management

6.1 State the Vision and Mission of the institution

Vision of the College is to educate young men and women not only to make them employable human recourses but also the learned citizens with moral commitment, continuous introspection and noble character. To provide such an opportunity and open access to higher education in Arts and Humanities to students across entire social strata, irrespective of caste creed or colour. **Our Mission** is to make every student employable through all-encompassing training and development of right skills. The institution aims to emerge as a centre of academic excellence and research. The college being a govt. institution aims at reaching out to the lesser privileged and lesser motivated to pursue higher education and thereby converting the unaware into awakened, educated and

6.2 capable human resource and citizen.

NA

- 6.3 Quality improvement strategies adopted by the institution for each of the following:
  - 6.3.1 Curriculum Development

Some faculty members serve as members of the Board of Studies

6.3.2 Teaching and Learning

Adopt guidelines of the Affiliating University and Directorate

6.3.3 Examination and Evaluation

Adopt guidelines of the Affiliating University

6.3.4 Research and Development

Inspire and assist faculty to upgrade knowledge, apply for TRF and obtain Ph.D., apply for PDRF and Major and Minor research Projects.

6.3.5 Library, ICT and physical infrastructure / instrumentation

Book shelves and Computers added

6.3.6 Human Resource Management

Through formation of Committees, Division of work through conveners time to time as per specific and general needs.

6.3.7 Faculty and Staff recruitment

NA

6.3.8 Industry Interaction / Collaboration

Geography and Sociology students are taken on Industrial Visits. Some other students are also allowed to join the visit.

6.3.9 Admission of Students

As per University Norms

| 6.4 Welfare schemes for                                   | Teaching<br>Non teaching<br>Students | All the State Govt. Policies<br>Are adhered to. In case of<br>students guidelines and<br>directions from the<br>Directorate are also followed |  |  |  |
|---|--------------------------------------|---|--|--|--|
| 6.5 Total corpus fund generated NIL                       |                                      |   |  |  |  |
| 6.6 Whether annual financial audit has been done Yes 🖌 No |                                      |   |  |  |  |

6.7 Whether Academic and Administrative Audit (AAA) has been done?

| Audit Type     | External |        | Internal |  |  |
|----------------|----------|--------|----------|--|--|
|                | Yes/No   | Agency | Yes/No   | Authority                                  |  |
| Academic       | NO       | NA     | YES      | Commissio-<br>nerate, College<br>Education |  |
| Administrative | NO       | NA     | YES      | do=  |  |

6.8 Does the University/ Autonomous College declare results within 30 days?

For UG Programmes

| NA  | No  |  |
|-----|-----|--|
| INA | 110 |  |

For PG Programmes

NA <sup>No</sup>

6.9 What efforts are made by the University/ Autonomous College for Examination Reforms?

NA

6.10 What efforts are made by the University to promote autonomy in the affiliated/constituent colleges?

Yes

Yes

NA

6.11 Activities and support from the Alumni Association

Some alumni are members of the development council of the college. Often provide valuable suggestions in the meetings regarding development plans. Often their talks are organized for the students to benefit from their experiences.

6.12 Activities and support from the Parent – Teacher Association

NA

6.13 Development programmes for support staff

Services recognized and publically honoured on 15 August and 26 January

6.14 Initiatives taken by the institution to make the campus eco-friendly

Plantation, Placards, Slogans and Signboards, Waste Management, etc

### Criterion – VII (2014-15)

### 7. Innovations and Best Practices

7.1 Innovations introduced during this academic year which have created a positive impact on the functioning of the institution. Give details.

Online admissions this year in consonance with the department of college education and the affiliating University

7.2 Provide the Action Taken Report (ATR) based on the plan of action decided upon at the beginning of the year

Allocation of responsibilities at the beginning of session, evaluation of performance at the end of the session 7.3 Give two Best Practices of the institution (please see the format in the NAAC Self-study Manuals)

1. Computerized Administrative Block and Automated Library

2. Presentation and Evaluation of Ongoing Research

\*Provide the details in annexure (annexure need to be numbered as i, ii,iii)

Yes

7.4 Contribution to environmental awareness / protection

Plantation, green surface, Programs through NCC and NSS wings of the College, festival akin to van-mahotsava, special lectures, etc

7.5 Whether environmental audit was conducted?

No

 $\checkmark$ 

7.6 Any other relevant information the institution wishes to add. (for example SWOT Analysis)

The college is the largest Arts College in the District. It is also the college with CPE status and centre for excellence. The College is B+ accredited by NAAC

#### 8. Plans of institution for next year

To invite NAAC Team for Inspection To develop centralized MIS in the college To launch all necessary information of public interest in public domain i.e. on the website for all stakeholders and also to reduce RTI work load

Name Dr. Akhilesh Gupta

Name Dr. Shashikant Sharma

Signature of the Coordinator, IQAC

Signature of the Chairperson, IQAC

\*\*\*